



# HOSPITALITY Millian District Control of the Contro

Monthly Overview of National Industry Trends and Occupancy Report

February 2025






#### India Hotel Sector Performance

(January 2025)

- 2025 has begun on a strong note for the Indian hotel sector, with occupancy rising by 2-4 percentage points
  year-on-year (y-o-y) in January 2025.
- Average Room Rates (ARR) also continued their upward momentum, registering a 10-12% y-o-y growth, reaching ₹9,100-9,300. These increases have resulted in RevPARs also increasing by 15-17%, reaching ₹ 6,006-6,324, reflecting sustained demand and pricing power.

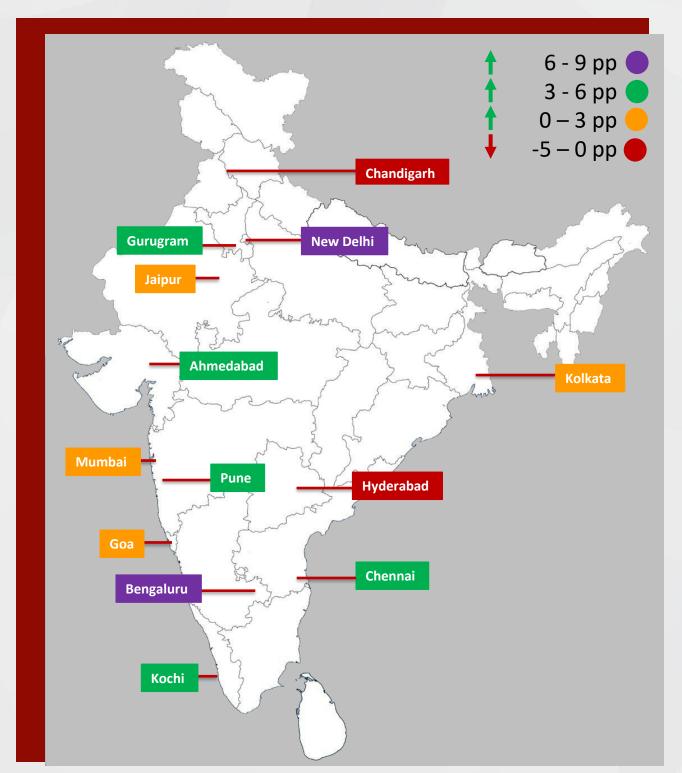




## Occupancy Trends Across Koy Indian

## **Across Key Indian Markets**

(Year-on-Year Growth: January 2025)



Source: HVS Research; Data for Calendar Year



January 2025 showed steady occupancy growth across most major markets, led by New Delhi, Bengaluru, and Pune, while Hyderabad and Chandigarh saw minor declines.

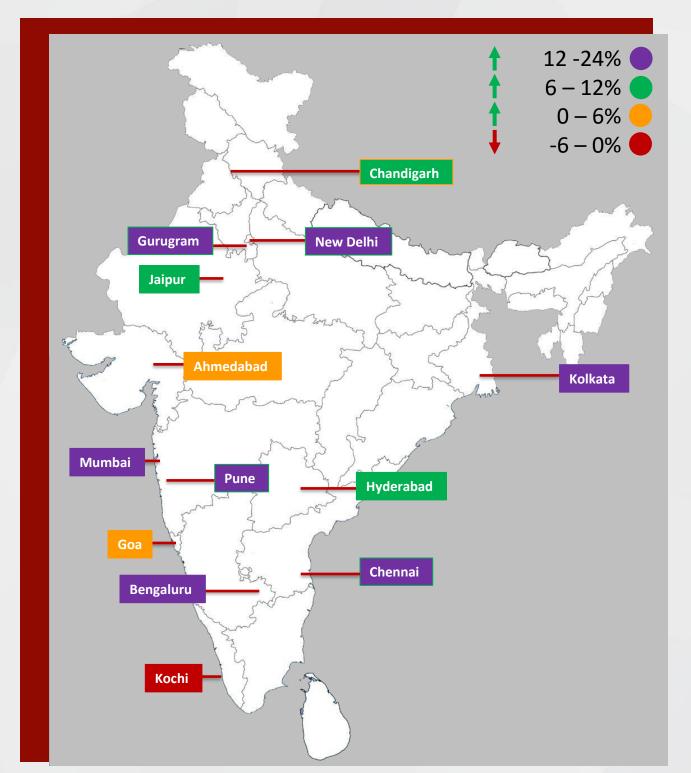
- Mumbai retained its leadership position with the highest occupancy in the range of 82-84%.
- Meanwhile, New Delhi and Bengaluru posted the strongest year-on-year occupancy growth, increasing by 6-8 pp.
- In contrast, Hyderabad and Chandigarh experienced declines, with occupancy dropping by 3-5 pp and 1-2 pp, respectively.



#### **ARR Trends**

#### **Across Key Indian Markets**

(Year-on-Year Growth: January 2025)



Source: HVS Research; Data for Calendar Year



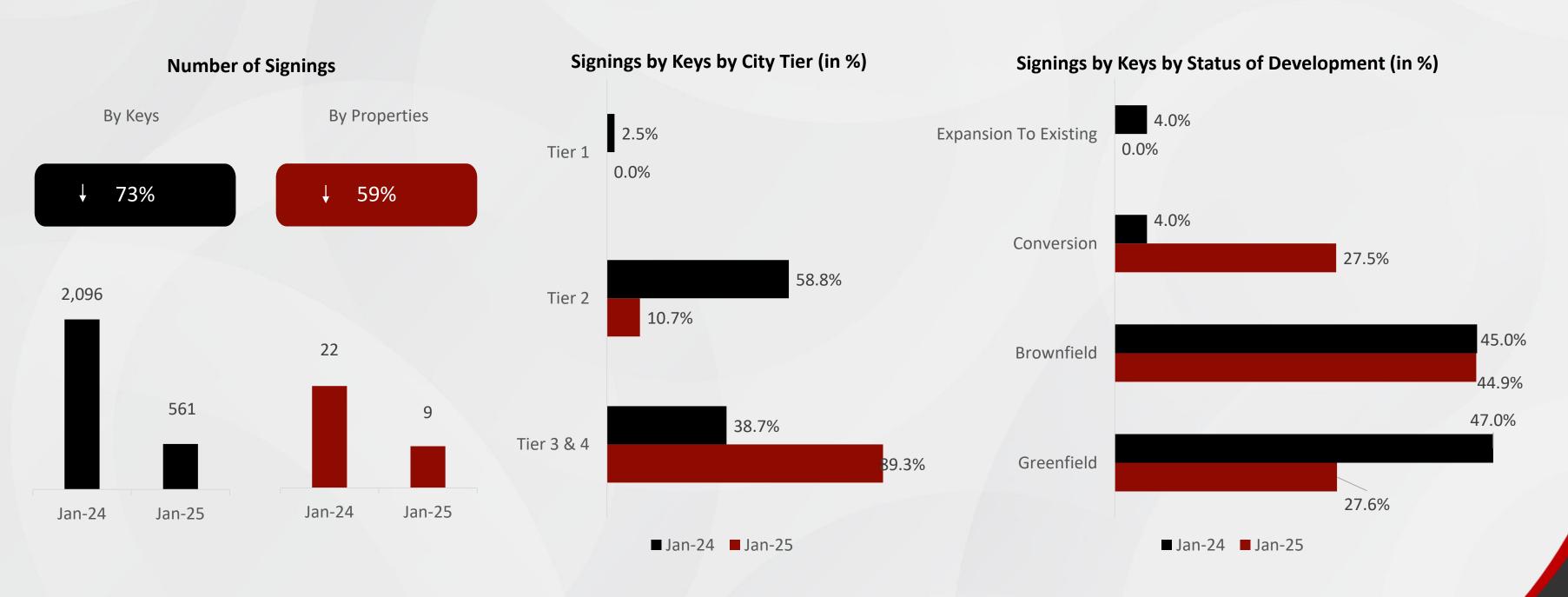
In January 2025, ARR saw a general increase across most key markets, with Mumbai leading the growth with a significant year-on-year (y-o-y) rise.

- Mumbai continued to command the highest average rate in the country, consistently exceeding ₹14,000, while also recording the strongest y-o-y growth of 21-23%. This surge could be attributed to the Coldplay concert drawing in a large crowd from across the country.
- Bengaluru and Kolkata also posted robust growth, with ARR increasing 18-20% y-o-y.





#### Branded Hotel Market Signings Analysis (January 2025)

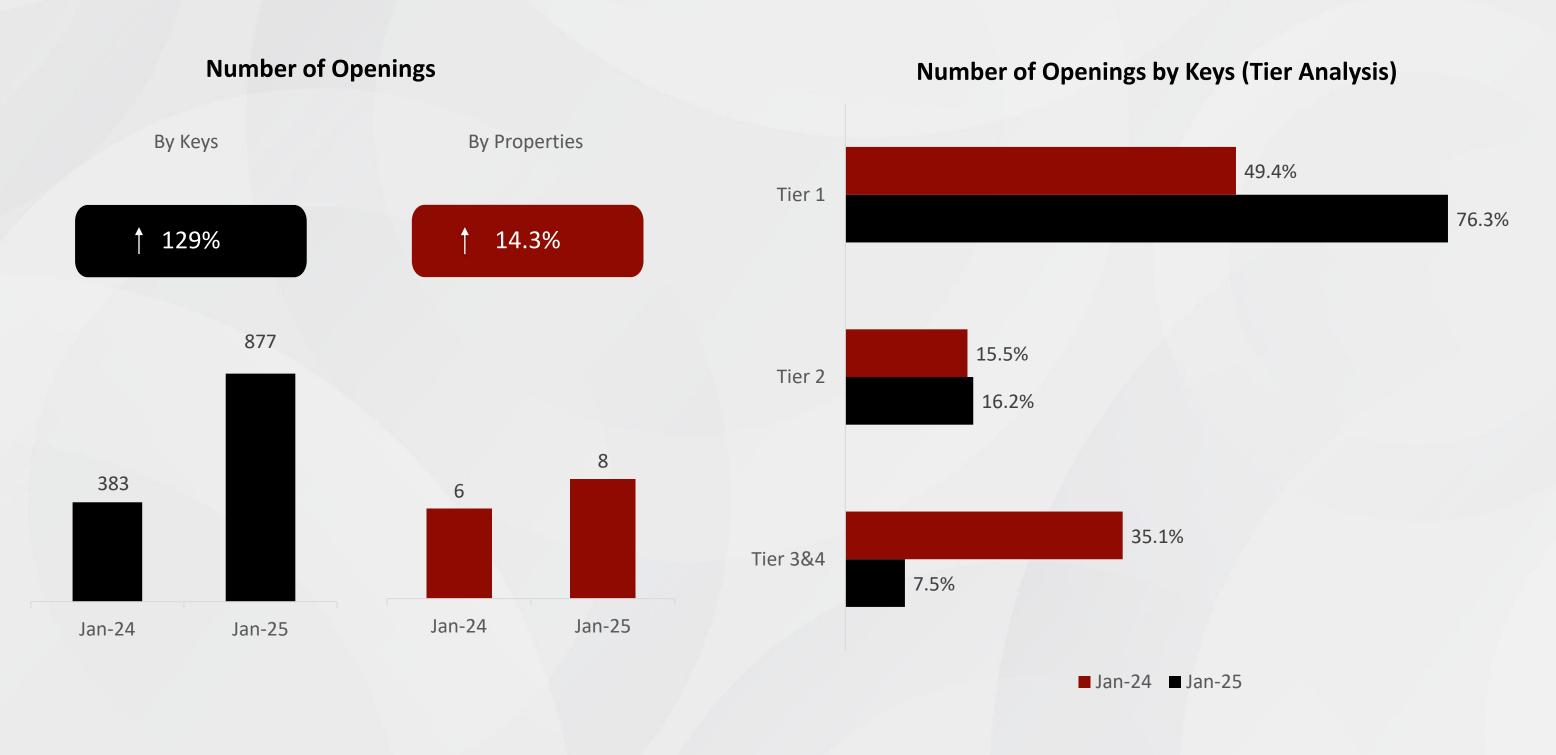


Source: HVS Research; Data collated by HVS from 13 hotel operators and media reports as of 25<sup>th</sup> February 2025; Tier 1 cities consist of Delhi, Mumbai, Bengaluru, Chennai, Kolkata, Hyderabad, Goa, Jaipur, Gurugram; All data is for the calendar year





# Branded Hotel Market Openings Analysis (January 2025)



Source: HVS Research; Data collated by HVS from 13 hotel operators and media reports as of 25<sup>th</sup> February 2025; Tier 1 cities consist of Delhi, Mumbai, Bengaluru, Chennai, Kolkata, Hyderabad, Goa, Jaipur, Gurugram; All data is for the calendar year; Openings include full and partial openings





#### **Share Price Movement**

(as on 25<sup>th</sup> February 2025)

Company	Market Cap (Rs. Crore)	Share Price (as on 25 <sup>th</sup> February 2025)	Share Price (as on 27 <sup>th</sup> January 2025)	Share Price Change (%)	52-Week High (Rs.)	52-Week Low (Rs.)
IHCL	103,063.61	728.6	760.2	-4%	894.15	507.45
ITC Hotels	33,610.91	160.85	178.6	-10%	189	158
EIH	19,911.60	315.85	356.25	-11%	566	293.45
Chalet Hotels	15,717.87	709.5	734.8	-3%	1051.15	643.65
Lemon Tree Hotels	10,022	128.45	130.5	-2%	162.25	112.3
Juniper Hotels	5,665	253.05	291.8	-13%	538	224.5
Mahindra Holidays & Resorts	6,100.91	313.15	321.75	-3%	504.35	295
SAMHI Hotels Ltd.	3,307.39	150.8	181.15	-17%	237.8	146.6
Apeejay Surrendra Park Hotels Ltd	3,355.31	153.5	169.8	-10%	229.6	138.2
Royal Orchid	1,035.44	378.5	323.85	17%	435.35	301.5

Source: BSE website; Share movements data as on 25th February 2025; ITC Hotels Share Price Change Captured for 29<sup>th</sup> January 2025





### **Key Industry Updates**



Looking to double our inventory by 2027: Nathan Andrews

The hospitality business head of DS Group speaks about his company's strategy to increase their presence as asset owners in the Indian hotel sector.

Feb 21, 2025



Travel and tourism will be the biggest beneficiary of IT exemption of up to 12 lakh

Inaugurating the SATTE Travel & Tourism Expo in Delhi, the Union Tourism Minister for the first time spoke Feb 20, 2025 about revamping inbound tourism into India as many overseas destinations are surviving merely on the back of Indian tourists.



Accor expands in India with the launch of Pullman Chennai

Spread across 5,000 sq. m, the hotel features 232 modern rooms and 1,700 sq. m of event space for corporate and social gatherings.

Feb 3, 2025







#### **HVS** Research



#### **HVS in the NEWS**





• 3 February 2025: Hotel industry applauds the direction of the Budget proposals

#### HVS Research (Recent Publications)

• April 2024: <u>HVS ANAROCK India Hospitality Industry</u> Overview 2023




- February 2024: <u>hopeful An HVS ANAROCK HOPE</u> 2024 special edition
- March 2023: Sustainability in the Hospitality Industry





#### INDIA'S MOST EXCLUSIVE HOSPITALITY SUMMIT



FEB 26-28, 2025

AT THE LEISURE CAPITAL









#### Connect with us!





HVS India & South Asia

#### World's Best-known Hospitality Advisory Firm with a Global Presence



50+ Offices 11 Countries 05 Continents



Industry
Specialist



10,000 Markets Analyzed



76,000+ Valuation
Assignments
Concluded



**Brokerage & Transaction Advisory** 



**Consulting & Valuation** 



**Executive Search** 



Please Reach out to us

Mandeep S. Lamba (MRICS)
President & CEO (South Asia)

mlamba@hvs.com+91 981 130 6161

Akash Datta
President, Consulting & Valuation

adatta@hvs.com+91 989 951 7404

Shalloo Dhillon
Vice President, Executive Search

sdhillon@hvs.com+91 97170 43237

O HVS ANAROCK Hotel Advisory Services Pvt. Ltd.

#### **GURUGRAM**

Level 7, Tower B, Building No. 9 DLF Cyber City, Phase III, Gurugram 122 002 +91 124 488 5580

#### MUMBAI

1002, 10th Floor, B Wing, ONE BKC, Plot No. C-66, G Block Bandra Kurla Complex, Bandra (E), Mumbai 400 051 +91 22 4293 4293

© 2025 HVS ANAROCK Hotel Advisory Services Pvt. Ltd. All rights reserved.

Disclaimer: All information in this report is provided solely for reference purposes. HVS ANAROCK makes no statement, representation, warranty or guarantee as to the accuracy, reliability or timeliness of the information provided. No part of this report may be reproduced, distributed, or transmitted in any form or by any means, including photocopying, recording, or other electronic or mechanical methods without the expressed written consent of the organisation.

